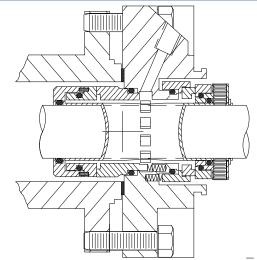


### **STYLE 3225**





#### **Application Data**

Shaft speed: To 3600 RPM
Pressure: Vacuum to 400 PSI

Temperature: See O-ring limitations

#### Materials

Metal Parts: 316SS, Alloy 20, Hastelloy "C",

Titanium

Springs: Hastelloy "C"

Faces: Combinations of Carbon, Sintered-Silicon

Carbide, and Tungsten Carbide

Elastomers: Viton, EPR, Kalrez, Aflas, Teflon

# DELTA DOUBLE CARTRIDGE SEAL WITH PUMPING RING FOR PUMPS WITH NARROW CROSS SECTION

High efficiency forced circulation pumping ring design. Designed espcially to fit Frame 1 ANSI pumps with 0.312 Inch cross section packing space without modification.

#### **Technical Features**

**High efficiency pumping design** provides 400% increase in flow, providing superior heat removal through the circulated barrier fluid.

**Self-venting, bi-directional barrier fluid connections** accommodate shaft rotations in either direction on horizontal and vertically mounted equipment.

**Double balanced, stationary design** can be operated in two modes. In double mode the barrier fluid pressure higher is than stuffing box pressure. In tandem mode the barrier fluid pressure is lower than stuffing box pressure and can accommodate pressure reversals at the inboard faces.

**Cool running double cartridge design** combines large internal clearances, optimal inboard and outboard face widths, and centrally located flush ports. These features maximize the circumferential flow around the seal faces, resulting in more efficient cooling and extended seal life.

**Optional special metal insert** provides a cost effective alternative for corrosive service. This design variation uses a special metal insert (Titanium, Hastelloy "B", "C") for the process wetted surface in a standard 316 SS gland.

**Rotary inboard faces stabilized under compression** are flexibly mounted utilizing o-rings for their shock and vibration absorption qualities. This eliminates premature fractures in the faces under thermal and mechanical shock that can cause catastrophic failures in other designs with faces under tension.

**Balanced stationary cartridge design utilizes all static o-rings**, which eliminates damage to the pump shaft/sleeve or seal normally caused by rotary pusher component or pusher cartridge type seals, allowing use of solid pump shafts that minimize deflection.

**Interchangeable faces enable application customization,** accommodating the widest range of operating conditions and applications in industry. Monolithic, one-piece designs provide unequaled face stability under fluctuating system operating conditions. Two piece face designs that assure optimum seal performance for the most challenging, demanding environments where one piece face construction is vulnerable to premature failure.

**Positive hold, metal centering clips** center the seal in both the axial and radial directions.

Choose from spare parts kits for field repair or the optional factory repair program. State of the art, easy-to-install design uses the least number of components, simplifying field repair, resulting in low life cycle costs.

All seals are pressure tested at the factory assuring 100% startup sealability.

#### **Optional Features and Ordering Information:**

- 2 piece stationary face
- Special metal insert: order seal model S225

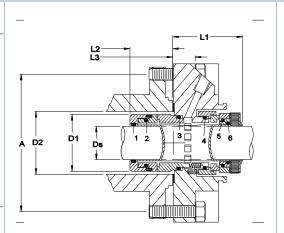
# **DIMENSIONAL DATA FOR DELTA SEAL STYLE 3225**

# **FRONT VIEW**

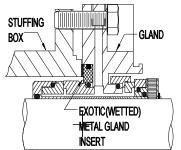
# **SIDE VIEW**

# **OPTIONAL GLAND FEATURE**

THIS IS 17¢ ANGLE SURFACE JA



Optional exotic metal gland insert for corrosive environments. (Hastelloy "C", "B", Titanium, etc.)



DS Seal Size	D1 Sleeve OD	D2 Min	D2 Max	D3 Gland OD	D4 Gland Flat	A Min. Bolt Circle by Stud Size			S Slot Width	L1 Outside Length	L2 Inside Length	L3 Gland Length	Pos. 1 Oring	Pos. 2 Oring	Pos. 3 Oring	Pos. 4 Oring	Pos. 5 Oring	Pos. 6 Oring	
Size						3/8"	1/2"	5/8"	3/4"		J								
1.125	1.718	1.750	2.200	4.110	1.908	2.875				0.435	2.125	1.062	0.460	122	028	128	128	126	124
1.375	1.967	2.000	2.410	4.300	2.046	3.250				0.435	2.125	1.062	0.460	126	030	132	132	130	128

Distributed By:



Manufactured By:

Delta
44 Probber Lane
Fall River, MA 02720
508-324-4032 (Phone)
508-324-4339 (Fax)